


Cleanpi's

Trash Separation and Disposal



Collection Days

Trash Separation and Disposal

BURNABLE TRASH


Every

and

raw food(food scraps,leftovers,garbage) plastic wraps

rubber goods non-recyclable paper and cloths leather goods(shoes,bags)

diapers other burnable trash small enough to be placed in designated bags





- Put trash into designated collection bags before dumping.
- Try to make compost from food scraps. Make sure to drain off water from the refuse.
- Twigs and wood chips should be cut into size of shorter than 60 cm and placed in the designated bag before dumping.
- A large volume of burnable trash should be individually taken to the Sanitation Center.
- Flush excrement in the toilet.
- Rinse cans with water before dumping. Spray cans may explobe, so make sure to

○Never take trash out the night before!

OBe sure to take trash out by 8:30 AM on the pick up day!

RECYCABLE TRASH

landfill trash special trash

Every

and

Collection days may be changed in some areas for year-end and New Year holidays. Check the collection service calendar for your local collection days.

All trash should be smaller than a size of 18L can, so dump bigger trash on the collection day for large-size refuse.

Work with your neighborhood for collecting recyclables

Cooperate with your community for a group collection of precious

recyclables, including newspapers, magazines, cardboards, cloths and fabrics, beer bottles. Child volunteers, P.T.A., and neighborhood association will be at your service.



CANS

aluminum cans(pop-top) steel cans (pop-top)



pierce holes in them before dumping.

BOTTLES

bottles (1.8L bottles, beer bottles) other bottles(colorless,brown, blue-green,black)





- Rinse bottles with water before dumping. Remove caps from the bottles to include them in the group of metals, hard plastics. or other unsortables.
- Separate beer bottles from 1.8L bottles. Other bottles should be separated into four
- groups of colors.

Rinse plastics with water before dumping.

- Remove any attached caps to include them in the group of hard plastics,
- Bring Styrofoam trays and PET bottles to supermarkets to cooperate with their

METALS AND OTHER UNSORTABLE TRASH

PLASTICS

styrofoam trays

styrofoarm

PÉT bottles

hard plastics

pots and pans steel scraps kettles umbrellas tinplates appliances and other small-size electrical equipment

trash other than BURNABLE TRASH, RECYCABLE TRASH, PLASTICS, LANDFILL TRASH, and LARGE-SIZE REFUSE



This particular group for disposal includes trash which cannot be properly separated, such as trash with metals, plastics, glass, wood, cloths, etc mixed together.

PAPERS

newspapers cartons inserted bills other recyclable papers magazines corrugated cardboards



- Bind together respective grouped papers crosswise before dumping them.It is recommended to use a paper string instead of a vinyl string for binding.
- Rinse the cartons with water and flatten them to be tied up for dumping. Cartons having silver coating inside should be included in the group of burnable trash.
- No collection service on rainy days.

CLOTHS AND FABRICS

clothes rags





- Bind together cloths and fabrics crosswise with a string before dumping them.
- Clothes soiled with oil and the like cannot be recycled, so include them in the group of burnable trash.
- No collection service on rainy days.

LANDFILL TRASH

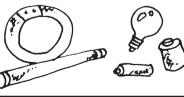
ceramic ware glass brics and concrete debris and the like bottles for cosmetics use (ceramic or glass)




Break down landfill trash into the size of a fist. A large amount of this sort of trash should be taken to the final treatment site after obtaining a permission for disposal at the city environment section and measuring the weight at the Clean Center. For more information, call the city environment section.

SPECIAL TRASH

dry batteries thermometers and othere quipment containing mercury





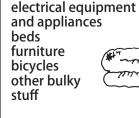
LARGE-SIZE REFUSE


Every

Wednesday

The schedule of collection service may de changed in some areas for New Year holidays,

so check your collection service calendar.





- Take TV sets, refrigerators, washing machines, or air conditioners to the store where you bought them or to the store you will make a new purchase.(Charged)
- Separation of the trash will be instructed at the site of disposal.
- Matresses with built-in springs are accepted if disassembled.
- Each collection site is open from 6:30 to 8:30 AM for disposal. No disposal should be made at other hours.

The Clean Center and city sanitation authority dose not handle the following waste.

Industrial waste, non-separated trash, propane gas tanks, batteries, cans containing oil or paint, fire extinguishers, poison, agrichemical, agricultural machinery, motorcycles, construction waste material.TV sets, washing machines, drying machines, air conditioners, refrigerators, tires, etc.

The following waste should be brought directly to the **Clean Center** Kinuura or handled by a licensed non-industrial waste processor.

A large amount of trash unexpectedly disposed of in a family matter, such as moving, memorial service, gardening, mowing and the like. Business-related trash dumped by companies, stores, restaurants, etc.

Bring in the Clean Center will be a fee.

Amount of waste Less than 100 kg: free More than 100 kg: 50 yen per 10 kg

- 1. Put your trash out at the designated collection site.
 - 2. Put your trash out on the designated day at the appointed time.
 - 3. Separate trash into separate places.

<For more information on trash management, call>

Hekinan Environment Control Department, **Environment Section**

TEL 41-3311